Emerson makes it easy

to find the right replacement motor.

A typical airport has hundreds of electric motors working to help the business operate effectively and efficiently. If you take a moment to look around you, electric motors are found in almost every area and every function. From the moment you enter the parking garage to the moment you step onto the plane, all around you, electric motors are powering the doors, conveyors, air circulation and even more.

Whether you are looking for a 1/4 HP motor to power an electric fan, or a 50 HP motor to operate a compressor, Emerson knows that there is little room for error. When it comes to your business, having the right replacement motor available when you need it is imperative to your success. Emerson understands that when your motor is down; your business comes to a halt. You need the ability to find the right replacement motor now!

If you are having difficulty finding a replacement commercial or industrial fractional or integral horsepower motor, don't look any further. Emerson offers an extensive line of replacement motors, including motors for use as direct replacements for Dayton®†, AO Smith^{™†}, General Electric^{®†}, Leeson^{®†} and Marathon Electric^{™†} motors, and many other motors. From 1/185 HP unit bearing motors to 4000 HP vertical hollow shaft motors, Emerson has a variety of products to meet your needs.

Emerson has the RIGHT tools available to assist you in finding the correct Emerson[®] motor to replace your current motor brand quickly. Find more information at www.emersonmotors.com/MRO.

- eBusiness Tools
- Competitive Cross Reference Tools
- eCatalog Search Tool Search by ID, Features or Applications Online Chat
- Online Motor Specifications & Technical Data
- Dimension Prints
 Performance Data
- Nameplate Data
 Wiring Diagrams
- 3D Models • Installation & Maintenance Manuals
- Product Available Throughout the World
- On Hand Inventory at Local Distributors
- Authorized Service Stations Warranty & Repair
- Full Line of Production Maintenance Solutions
- Full Line of Facilities Maintenance Solutions

Simply, we want to make it EASY for you to find and purchase *Emerson[®] brand replacement motors!*

t All non-Emerson Electric Co, marks shown within this document are properties of their respective owner





Emerson Motor Technologies Facilities Maintenance Solutions

The Energy Independence & Security Act of 2007 (or EISA for short) will move the current energy efficient 1 to 200 HP general purpose product to NEMA Premium^{®†} efficient standards (NEMA MG1 12-12), starting December 2010. Emerson stocks NEMA Premium Open Dripproof and Totally Enclosed Fan Cooled electric motors that meet the EISA requirements. To learn more, go to www.emersonmotors.com/MRO

COMPETITIVE CROSS REFERENCE SEARCH CAPABILITIES Over 50,000 cross references are available for popular EMERSON[®] and U.S. MOTORS[®] brands, both integral and fractional, for competitor or OEM catalog numbers and model numbers. The competive search tool is available at: www.emersonmotors.com/MRO

Worldwide network of distributors with stock availability of EMERSON fractional and U.S. MOTORS brand integral motors. Browse the list at www.emersonmotors.com/MRO


ONLINE MOTOR SPECIFICATIONS & TECHNICAL DATA Easily access up to date information on every EMERSON motor. Find dimension prints, performance data, nameplate data, wiring diagrams, curves, renewal parts lists, installation and maintenance manuals, 3D models and more. All are just a click away: www.emersonmotors.com/MRO

EXPERIENCE For more than a century, Emerson has been manufacturing reliable, quality electric motors. We develop standard, as well as custom, solutions that enable our customers to lead their industry with advanced motor capabilities. We bring together technology and engineering to deliver solutions for our customers. Learn more at www.emersonmotors.com

From small fractional horsepower motors that drive fans and blowers to large integral horizontal and vertical motors that power large industrial machinery, we have the breadth of variety to meet virtually any customer need, on any business scale. For more information, visit www.emersonmotors.com/MRO

EMERSON. CONSIDER IT SOLVED[™]

EMERSON. CONSIDER IT SOLVED[™]



Emerson Motor Technologies

8100 West Florissant Ave. St. Louis, MO 63136

Phone: 877-600-3190 Fax: 314-595-8315 www.emersonmotors.com/MRO

ENERGY INDEPENDENCE & SECURITY ACT OF 2007

EXTENSIVE MOTOR AVAILABILITY NETWORK

PRODUCT SCOPE



AIRLINE INDUSTRY

FACILITIES MAINTENANCE ELECTRIC MOTOR GUIDE





EMERSON CONSIDER IT SOLVED[™]



PRODUCT OVERVIEW (listed in alphabetical order)

Air Circulator Motors Single Phase, OAO and TEAO 1/15, 1/10 HP and 1/4 through 1/2 HP 1800, 1200, and 900 RPM 42 through 56 frame Single and two speed options Oscillating and non-oscillating options

Air Compressor Single phase, ODP 1/2 HP through 5 HP 3600 RPM 56, 143 and 184 frame High breakdown torque

C-Face: ODP, TEFC and Hazardous Location Single Phase, Split Phase and Capacitor Start Three Phase, footed and footless options 1/12 HP through 60 HP 3600, 1800 and 1200 RPM 56 through 326 frame Standard, Energy and Premium Efficient

Carbonator Pump Single phase, ODP 1/4 HP through 1/2 HP 1800 RPM 48 frame









Close Couple Pump Single and three phase, ODP, TEFC and Hazardous Location 1 HP through 60 HP 3600 and 1800 RPM 143 through 326 frame JM and JP shafts available

Cooling Tower Premium Three phase, TEFC and TEAO 2 HP through 100 HP 1800, 1200, 1800/900 and 1200/600 RPM 145 through 447 frame Single speed and two speed Energy efficient and NEMA Premium^{®†}/inverter duty Meets specifications for Baltimore Aircoil Company^{®†}, Evapco^{®†} and Marley^{®†} cooling tower motors

Evaporative Cooler Single phase Single and multiple speed 1/3 HP through 1 HP 1800 & 1800/1200 RPM 56 frame

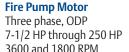
Fan and Blower Single phase, ODP, OAO and TEAO 1/6 HP through 1-1/2 HP 3450, 1725, 1075 and 825 RPM Single, two, three and four speed Belt drive and direct drive











3600 and 1800 RPM 184 through 445 frame UL^{®†} listed for fire pump application Available in horizontal frame and vertical JP close couple pumps

Gate and Door Motors Single and Three phase, ODP and TEFC 1/3 HP through 1 HP 1800 RPM 56 and 56C frames

Hot Water Circulator Pump Single and three phase, ODP 1/12 HP through 1-1/2 HP 1800 RPM 48 and 56 frame Direct replacement motor for B&G^{®†} (Bell & Gossett), Taco^{®†} and Thrush^{™†} brand circulator pumps

ODP and TEFC, Single Phase, Capacitor Start

1/8 HP through 10 HP 3600, 1800 and 1200 RPM 48 through 215 frame Rigid welded and cradle bases C-face footed and footless Automatic or manual reset thermal overload protector options







8100 West Florissant Ave. • St. Louis, MO 63136

ODP and TEFC, Single Phase, Split Phase 1/12 HP through 3/4 HP 3600, 1800, 1200 and 900 RPM 48 through 56 frame Rigid welded and cradle bases Single and two speed options C-face footed and footless Automatic or manual reset the

ODP, Three Phase 1/4 HP through 400 HP 3600, 1800, 1200 and 900 RPM 48 through 449 frame Energy and NEMA Premium^{®†} efficient

Submersible and Dry Hydraulic Elevator Duty Single and three phase 3 HP through 75 HP 3600, 1800 and 1200 RPM Z and L32 flange mounting

TEFC, Three Phase, 841 PLUS[®] NEMA Premium 1 HP through 400 HP 3600, 1800 and 1200 RPM 143 through 447 frame Meets IEEE^{®†} 841 GM7E-TA specifications Five-year limited warranty* NEMA Premium^{®†} efficient VBXX^{®†} bearing isolators by Inpro/Seal^{®†} help protect bearings







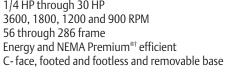
TEFC, Three Phase, CORRO-DUTY® NEMA 1 HP through 200 HP 3600, 1800 and 1200 RPM 143 through 447 frame All cast iron construction NEMA Premium®† efficient

TEFC. Three Phase, e-LINE[®]

1 HP through 250 HP 3600, 1800 and 1200 RPM 140 through 449 frame All cast iron construction Energy efficient Footed and C-Face Footed

TEFC, Three Phase, Hostile Duty 1 HP through 350 HP

3600, 1800, 1200 and 900 RPM 143 through 449 frame Energy and NEMA Premium^{®†} efficient Cast iron frame and brackets Ball and roller bearing options TEFC, Three Phase, UNIMOUNT[®] 1/4 HP through 30 HP







Unit Heater Single phase, TEAO 1/15 HP through 3/4 HP

1550 and 1075 RPM 48 and 56 frame Cradle and stud mount

Vertical Pump Motors Three phase, WPI, WPII, TEFC and Hazardous Location 3 HP through 4000 HP 3600, 1800, 1200, 900, 720, 600 and 514 RPM 182 though 6810 frame Designed for high or normal thrust Available in vertical hollowshaft and vertical solid shaft





† All non-Emerson Electric Co. marks shown within this document are properties of their respective owner Emerson trademarks followed by the © symbol are registered with the U.S. Patent and Trademark Office. "For details, refer to: http://www.sumotors.com/FL600/LimtedWarranty.pdf





